



Volferda Product Catalog





Instagram

https://www.volferda.com https://volferda.en.alibaba.com

Guangdong Zhongke Suda Intelligent Equipment Co., Ltd (Volferda Industry)



COMPANYPROFILE

















"Guangdong Zhongke Suda Intelligent Equipment Co., Ltd (Volferda Industry). It is a high-tech enterprise specialising in the research, development, production and sales of nettleships, special houses and container houses.

Over the past ten years, we have provided OEM services for many international brands in the field of residential construction. Today, Zhongke Suda has the most complete light steel house product series and container product series, including light steel villa, light steel air bnb, light steel commercial building, light steel petrol station, space capsule, apple capsule, house-boat, container house, container office, container restaurant and so on. Our factory covers an area of 30,000 square metres. The products are exported to all over the world.

All the products of Zhongke Suda have got ISO certificate. Each product is quality verified before delivery Detailed inspection is carried out before delivery. Make sure the structure and appearance are intact. We will make sure that the products are not damaged during transport. We have established many well-known cases in Australia, the United States, the Philippines, Israel, Nigeria and Japan. With an annual output of 50 million, we are technically mature and price competitive.

BRAND INTRODUCTION

Lasting quality

Professional products. Quality is guaranteed. Serve with care

Independent research and development team

Volferda Smart House Co.,Ltd. is committed to scientific and technologicalinnovation, has a top design team and manufacturing plant, the use of industry advancedenergy saving, building structure technology, invested in the research and development of 'Apple cabin" products, to create a variety of conditions to meet the living conditions of comfortable hotel products, for people to bring more travel and lifestyle possibilities.

High efficiency, high quality and cost-effective

No foundation, applicable to all terrain, no damage to the ecological environment, no building waste, ecological environmental protection. In the factory, 40 days of production, assembly and disassembly, integrated transportation, 2 hours of on-site installation, no need for secondary decoration, shorten the construction cycle, equipped with fully intelligent home appliance control system, panoramic vision, own flow.

Product quality and service are guaranteed

The main structure of the product is special steel structure. The design stability of the structure is

strong, and the wind resistance is strengthened. The main material is made of high strength composite

material and galvanized sheet, which has high safety and strong protection. By professional soft

decoration designers to create space design scheme for customers, professional planning team

according to the actual situation of the project and customer requirements, planning and design, including consulting, overall planning, space design, supporting facilities. Construction drawing, etc.

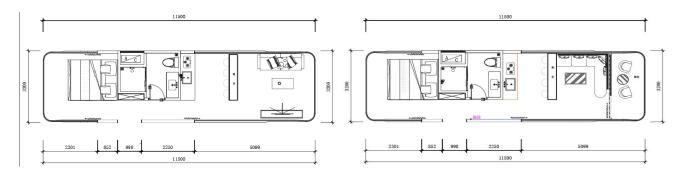






Size: 11500*3200*3200mm **Area of structure:** 36.8 m²

The number of people: 4-6







Size: 8500*3200*3200mm Area of structure: 27.2 m² The number of people: 3-4

Room type: 2bedroom/1bedroom+1balcony



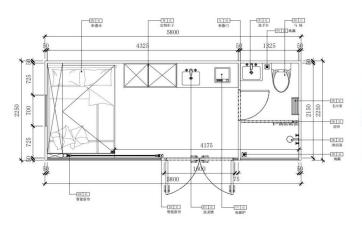


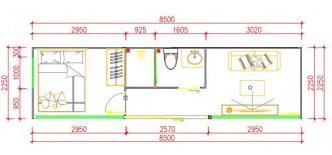


VL -PB01

Glass steel apple cabin

 Available in three different sizes. Can be selected according to their own needs.





Size: 5800*2250*2450mm

Area of structure: 13m² The number of people: 1-2

Size: 8500*2250*2450mm

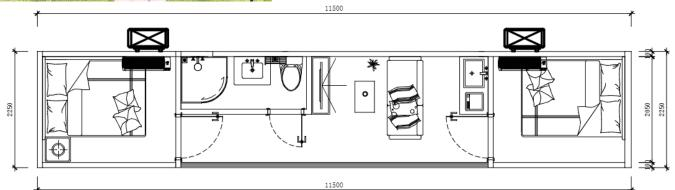
Area of structure: 19m² The number of people: 2-4



VL-PB01

Size: 11500*2250*2450mm

Area of structure: 25.8m² The number of people: 4-6

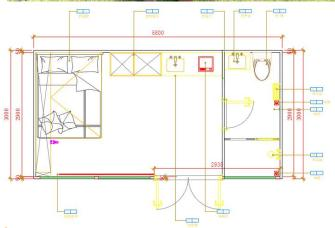






VL -PB02

Glass steel apple cabin



Size: 5800*3000*3200mm

Area of structure: 13m² The number of people: 1-2

Size: 8500*3000*3200mm

Area of structure: 19m² The number of people: 2-4

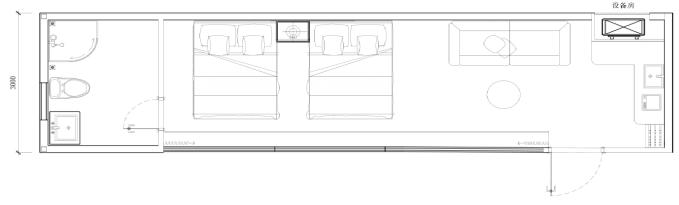
OPTIONAL

SIZE

Size: 11500*3000*3200mm

Area of structure: 26.5m² The number of people: 4-6



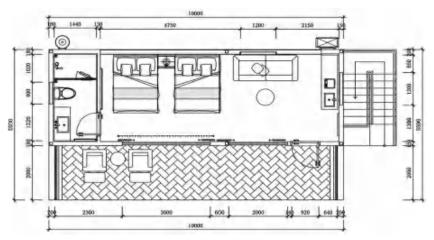




VL PB03

Glass steel apple cabin





OPTIONAL SIZE

Size: 10000*3500*3200mm

Area of structure: 35m²

The number of people: 4-8

VL-PB05

Glass steel apple cabin

Size: 11500*3000*3000mm

Area of structure: 34.5m²

The number of people: 4-6










Cabin Size: 5800*4500*2450mm Fence Size: 5800*2250*2450mm Building area: 26m² The number of people: 4-6

OPTIONAL SIZE



♦ Size: 12000*4000*3000mm Area of structure: 48m The number of people: 6-8





Solve the state of the state of





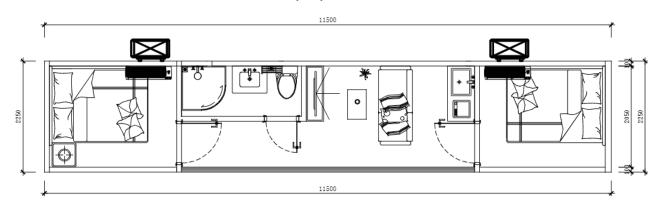
OPTIONAL SIZE

 Size:
 5800*2250*2450mm
 Area of structure:
 13 m²

 8500*2250*2450mm
 19 m²

 11500*2250*2450mm
 25.8 m²

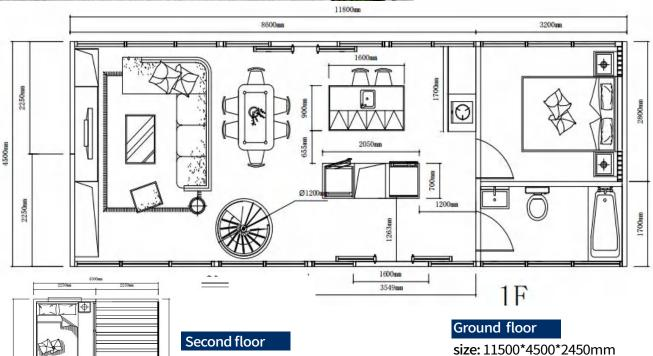
The number of people: 4-6







OPTIONAL SIZE



Second floor

Size:11500*2250*2450mm pavilion

Area of structure: 25.9m² Occupancy: 4-6 people



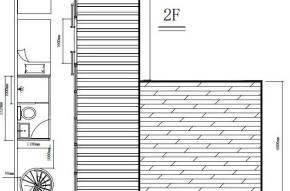


Area of structure: 51.8m²

Occupancy: 4-6 people

















OPTIONAL SIZE

Ground floor

size: 5800*2250*2450mm Area of structure: 13m² Occupancy: 2-4 people

Second floor

size: 5800*2250*2450mm Area of structure: 13m² Occupancy: 2-4 people













Ground floor

size: 11500*2250*2450mm Area of structure: 134.5m² Occupancy: 8-16people

The four hulls are spliced into two layers

OPTIONAL SIZE





OPTIONALSIZE

Second floor

size: 5800*2500*2450mm Area of structure: 13m² Occupancy: 2-4 people



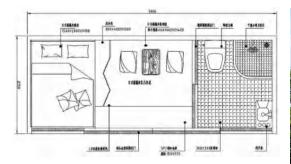




Ground floor

size: 5800*2500*2450mm Area of structure: 13m² Occupancy: 2-4 people





Size: 5800*2250*2450mm Area of structure: 13m² The number of people: 1-2



VL-TB01



Size: 2250*2250*2250mm
Area of structure: 5m²
The number of people: 1-2

VL-MB01

Size: 3500*2250*2450mm Area of structure: 7.9m² The number of people: 2-4


VL-MB02






PROJECT CASE







CONGHUA PROJECT













PROJECT CASE























MODE OF TRANSPORT

FOREIGN MODE OF TRANSPORT

After the external packaging of the product is finished, it is transported in the container. Products from the factory to the site of the camp during the journey, will adopt strict safety protection measures to ensure safety and stability in transportation.



PRODUCT APPLICATION SCENARIOS



















PLANT AND PRODUCTION





Volferda production base

Volferda production base



The total area of Volferda factory is about 30,000 square meters, more than 200 production personnel, the monthly delivery can reach 100 units. The core production team are all founders.

Adhering to the production and management philosophy of providing customers with the best, highest quality, most ideal and most up-to-date products, each production and delivery process of products is strictly controlled, so as to achieve the best product quality and landing effect.

HONORS AND CERTIFICATES























How To Find Us

- Web https://www.volferda.com
- Add
 1309, World Expo Financial Center,
 Chancheng District, Foshan City.Guangdong Province

